# **Quality Acrylic Bath**

# I C S Quality Acrylic Baths

## **Custom Manufacturing**

# www.ICSQUALITYBATHS.com

### Clearwater, Florida

### 813-671-9505

# Builder Series Bath - 210 d

# 42 x 60 X 21 " Oval Arm Rest

5 flow adjustable and directional jets, including the 1-jet lumbar back massage
(Available Non-Jetted Also)

1 pump (1.5 BHP)

7.5 Amps

(1) on/off Air Switch

Silent air induction

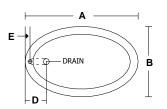
Operating Gallons - 35 gal. reg. usage 50 gal. upper body usage Upper body jets can be shut down for operation at lower level

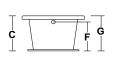
### 60"x41.5"x21" Shipping weight - 140lbs

### Optional Features Available:

- \* Tri-ssage Control with "3" Distinct Flow Rates
- \* Mood or LED Light
- \* Contoured Neck Support Pillow or Neck Jet Pillow
- \* Polished Brass, Polished Chrome or Brushed Nickel Trim
- \* Whirly Triple Spinning Jets

### **Model: Specifications**





60"	Α	Length
41.5"	В	Width

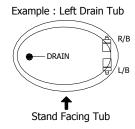
22" C Headrest Height

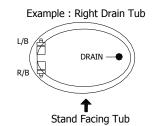
9" D Edge of Tub to Center of Drain 6.5" E Edge of Tub to Center of Waste 17" F Base of Tub to Center of Overflow 18" G Bottom of Lip to Floor

20.5" H Entry Height

Inside Bottom Dimension 38"L x 21"W (+/- 1/2")

### **Model: Pump Locations**





# The Totally Insulated Bath....

Each premium Bath is surrounded by High density urethane foam insulation.

### THE INSULATION EFFECTIVELY...

Retains Heat Eliminates Motor Noise Eliminates In-Line Heater Protects Plumbing & Bath Shell